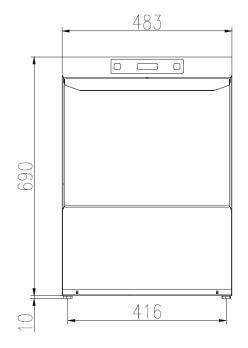
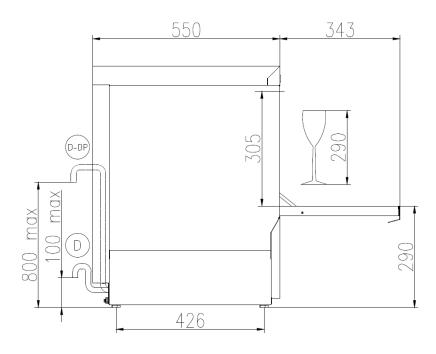
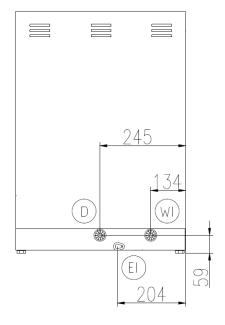
KASTEL wash

SK 40 E PRS







- CAVO DI ALIMENTAZIONE
 POWER CORD SUPPLY
 CABLE D'ALIMENTATION
 CABLE DE ALIMENTACION
- CANNA DI CARICO G 3/4 L=2000 mm
 G 3/4 INLET HOSE L=2000 mm
 TUYAU D'ALIMENTATION G 3/4" L=2000 mm
 TUBO DE ALIMENTACION G 3/4" L=2000 mm
- TUBO DI SCARICO Ø 29 mm L=2500 mm

 DRAIN HOSE Ø 29 mm L=2500 mm

 TUYAU DE VIDANGE Ø 29 mm L=2500 mm

 TUBO DE DESAGUE Ø 29 mm L=2500 mm
- (D-DP)

 TUBO DI SCARICO Ø 29 mm L=2500 mm (CON POMPA SCARICO)

 DRAIN HOSE Ø 29 mm L=2500 mm (WITH DRAIN PUMP)

 TUYAU DE VIDANGE Ø 29 mm L=2500 mm (AVEC POMPE DE VIDANGE TUBO DE DESAGUE Ø 29 mm L=2500 mm (CON POMPA DE DESAGUE)

	Min 10°C-MAX 50°C
H-7	Min 10°C-MAX 25°C with ENERGY RECOVERY
\odot	200÷500kPa(2÷5 Bar)
F	100÷500kPa(1÷5 Bar) with ATMOSPHERIC BOILER
·f J ·d	HARDNESS 5:20'f-2.8:11'd